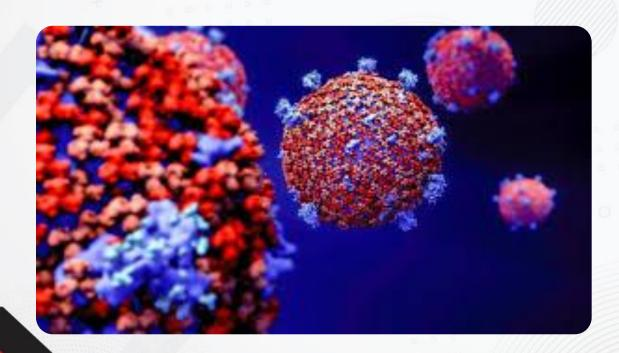
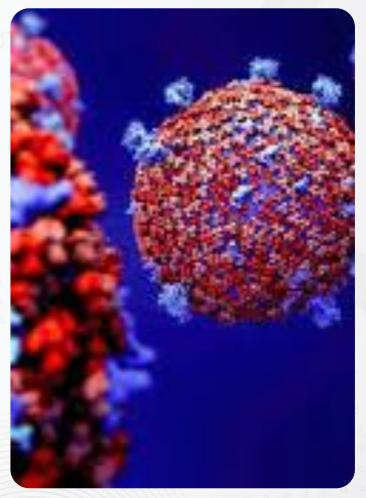
COVID 19 GUIDELINES







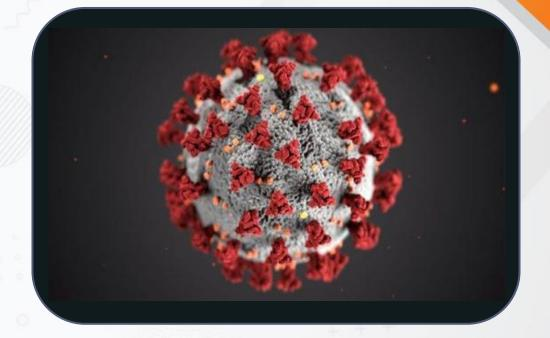
CORONAVIRUS, COVID-19

An infectious disease caused by the most recently discovered coronavirus. This new virus and disease were unknown before the outbreak began in Wuhan, China, in December 2019. COVID-19 is now a pandemic affecting many countries globally.

Signs and Symptoms:

- Fever
- Cough
- Runny nose
- Sore throat
- Headache
- Shortness of Breath

- Chills
- Muscle Pain
- Loss of Taste/ Smell
- General Feeling of Being Unwell





PHYSICAL / SOCIAL DISTANCING

- Minimum Distance: Persons are required to keep a minimum of 2m or 6ft away from each other
- <u>Distancing Markers</u>: Install proper social distancing markers on the floor, walkways and elevators.
- Walkways and Elevators: Limit capacity of elevators and implement a one-way aisle in places where there is heavy foot traffic
- Workstations: Rearrange workstations so that persons are maintaining the minimum 6ft distance from each other
- Staggering Hours: Stagger entry/exit times and lunch breaks
- Online Meetings: Have online meetings in place of in person meetings
- Employee Protection: Make provisions for employees who deal with customers directly by implementing sneeze barriers.









SANITIZATION

- <u>Cleaning Schedule</u>: Establish a housekeeping schedule in which frequent routine cleaning is conducted.
- High Touch Surfaces: Ensure high touch surfaces (door knobs, elevator buttons, handles, rails, telephones, desks) and shared spaces (lunchrooms, washrooms, change rooms, locker rooms) are properly disinfected on a frequent basis throughout the day.
- <u>Cleaning Supplies</u>: Provide appropriate cleaning supplies for routine cleaning and disinfecting. Consider using a bleach solution - 5 tablespoons (1/3 Cup) per gallon of water or 4 tsp bleach per quart of water or 70% alcohol solutions or other EPA-approved disinfectants
- <u>Shared Work Vehicles</u>: Ensure the shared work vehicles are disinfected regularly
- Employee PPE: Persons who are cleaning must wear proper PPE (gloves, eye/face protection) when mixing, spraying, and wiping with liquid cleaning products such as diluted bleach.







PERSONAL HYGIENE

- Hand Wash/ Sanitization Facilities: Provide adequate hand washing facilities for employees whereby they can wash their hands with soap and water. In the event these cannot be provided, ensure there is 60% alcohol based sanitizers for their hands.
- Hand Wash Supplies: Ensure an adequate supply of water, soap and disposable towels are maintained
- <u>Policy and Signage</u>: Establish policy which encourages hand sanitization prior to entering the premises. Post proper signage which promotes proper hand sanitization
- <u>Sanitization Breaks</u>: Encourage frequent hand sanitization breaks throughout the day.



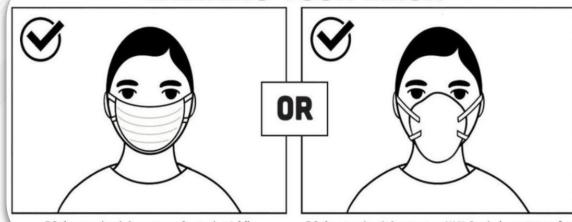




PERSONAL HYGIENE

- Proper Mask Etiquette: Ensure you sanitize your hands prior to putting on and removing the mask.
- Hand Sanitizer: Provide supplemental hand sanitizer (minimum content of 60% alcohol) stations.
- PPE: PPE must be provided but must also be washed regularly

WEARING YOUR MASK



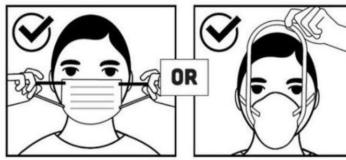
DO clean your hands & put on your facemask so it fully covers your nose & mouth.

DO clean your hands & put on your N95*. Put the lower strap on first below your ears & the upper strap above your ears. Don't cross the stg

REMOVING AND STORING YOUR MASK




DO leave patient care area, then clean your hands with alcohol-based sanitizer or soap & water.



DO remove your facemask touching ONLY the straps.



DO remove your N95 touching ONLY the straps. Remove the bottom strap first, and then the top strap.



DO discard your mask & clean your hands. Or if you must store your mask, place it in a bag with your name on it.



PROCEDURE FOR SICK PERSONS


- Stay at Home if You are Unwell: Employees are asked to remain at home and contact the Ministry of Health if they exhibit any of the symptoms related to Covid-19.
- <u>Employee and Visitor Screening</u>: All persons coming to work must be screened daily, prior to entry. Any employee who displays symptoms will be asked to return home and contact the Ministry of Health.
- <u>Symptoms</u>: The following symptoms will be flagged: Fever, Cough, Runny Nose, Sore Throat, Headache, Shortness of Breath, General Feeling of Being Unwell, Chills, Muscle Pain, Loss of taste/ Smell.
- <u>Temperature Checks</u>: Temperatures will be monitored via an IR Thermometer. Any employee displaying >38°C temperature will not be allowed to enter.





MASK PROTOCOL

- Entry: Anyone entering the compound must wear a mask
- Mask Type: Masks must be a multi-layered cloth based mask.
- Mask Hygiene: Ensure you sanitize your hands prior to putting on and removing the mask. Avoid touching the mask while using it.
- Replace Mask: Replace the mask with a new one as soon as it is damp and do not reuse single-use masks.








INFORMATION AND TRAINING

- <u>Signage and Posters</u>: Relevant posters and signage should be displayed around the workplace for employees to see. Signage surrounding: Social distancing, sneeze etiquette, mask protocols, sanitization of hands, stay at home if you are ill.
- <u>Orientation</u>: An orientation process should be rolled out to staff returning to work. Orientation should be made mandatory and will address all the procedures and policies in place.
- <u>Information Distribution</u>: Utilize company intranet to circulate information to staff and promote general hygiene.









AUDITING

Company auditing should be conducted for all policies in place surrounding the guidelines listed.

The general audit should address:

- Are employees practicing social distancing?
- Are screening forms and checks being conducted?
- Are security and staff practicing good hygiene while interacting among each other? Are they wearing proper PPE?
- Are employees sanitizing after entering the compound?
- Are temperature checks being conducted upon entry?
- Are washing/ sanitizing stations present throughout the company?
 Are they sufficient?



